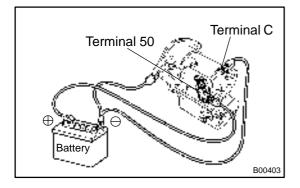
ST02S-02

TEST

NOTICE:

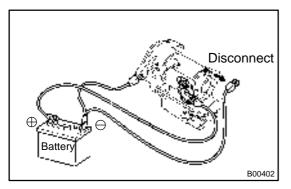
These tests must be performed within 3 to 5 seconds to avoid burning out the coil.



1. DO PULL-IN TEST

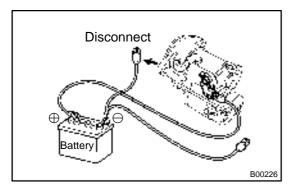
- (a) Disconnect the field coil lead wire from terminal C.
- (b) Connect the battery to the magnetic switch as shown. Check that the clutch pinion gear moves outward.

 If the clutch pinion gear does not move.



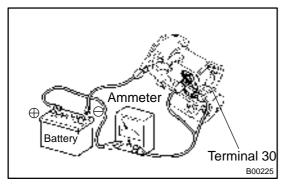
2. DO HOLD-IN TEST

With battery connected as above with the clutch pinion gear out, disconnect the negative (–) lead from terminal C. If the clutch pinion gear returns inward.



3. INSPECT CLUTCH PINION GEAR RETURN

Disconnect the negative (–) lead from the switch body. Check that the clutch pinion gear returns inward. If the clutch pinion gear does not return.



4. DO NO-LOAD PERFORMANCE TEST

- (a) Connect the battery and ammeter to the starter as shown.
- (b) Check that the starter rotates smoothly and steadily with the pinion gear moving out.

Check that the ammeter shows the specified current.

Specified current: 90 A or less at 11.5 V

2000 MR2 (RM760U)

Author: Date: 775